### Peptide Purification Method Development: Application for the Purification of Bivalirudin

Marc Jacob, Joshua Heng, and Tivadar Farkas

Phenomenex, Inc., 411 Madrid Ave., Torrance, CA 90501 USA

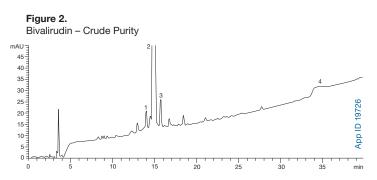
In this technical application, we present the purification method development and scale up experiments performed on a crude sample of Bivalirudin prepared by solid phase synthesis.

#### Introduction

The Active Pharmaceutical Ingredient (API), Bivalirudin shown in **Figure 1** is a 20 amino acid peptide containing one basic and 5 amino acid residues. With a chemical formula of  $C_{98}H_{138}N_{24}O_{33}$  and a molecular weight of 2180.3 g/ mol, Bivalirudin is also known as Angiomax. It is a direct thrombin inhibitor indicated for use as an anticoagulant.

We screened the following silica-based stationary phases: Luna<sup>®</sup> C5, Luna C8(2), Luna C18(2), Luna Phenyl-Hexyl, Gemini<sup>®</sup> C18, and Synergi<sup>™</sup> Polar-RP, as well as, the following buffers: trifluoroacetic acid (TFA), triethyl ammonium phosphate (TEAP), ammonium acetate, and potassium phosphate. The result of the phase screening, buffer used, and the scale up experiment for the best tested condition are presented.

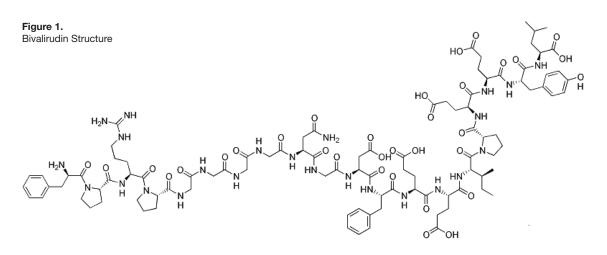
Several reversed phase (RP) sorbents were tested in combination with various chromatographic conditions for the purification of Bivalirudin, a fairly hydrophilic peptide that elutes at 27 % of Acetonitrile on a C18 bonded sorbent. The crude peptide was synthesized by solid phase peptide synthesis (SPPS) and after TFA cleavage the crude peptide was obtained with a crude purity of 71.3 % as shown in **Figure 2.** The sample was produced by CS Bio, Co. and the synthesis was not optimized.



() phenomen

| Peak No. | Time (min) | Area | Area % |
|----------|------------|------|--------|
| 1        | 14.01      | 547  | 9.7    |
| 2        | 14.87      | 3611 | 71.3   |
| 3        | 15.53      | 652  | 13.1   |
| 4        | 35.90      | 258  | 5.9    |

Column: Luna 5 μm C8(2) Dimensions: 250 x 4.6 mm Part No.: 00G-4249-E0 Mobile Phase A: 0.1 % TFA in Water B: 0.1 % TFA in Acetonitrile Gradient: 20-60 % B in 40 min, hold 80 % B for 5 min Flow Rate: 1 mL/min Temperature: 25 °C Detection: UV @ 220 nm Injection Volume: 5 μL Sample Concentration: 1.5 mg/mL in water



H-D-Phe-Pro-Arg-Pro-Gly-Gly-Gly-Gly-Asn-Gly-Asp-Phe-Glu-Glu-Ile-Pro-Glu-Glu-Tyr-Leu-OH

#### **Material and Methods**

All chemicals used in this study were purchased from Sigma-Aldrich (St. Louis, MO, USA). All solvents were purchased from EMD (San Diego, CA, USA). The crude bivalirudin sample was kindly provided by CS Bio, Co. (Menlo Park, CA, USA). All HPLC columns were obtained from Phenomenex<sup>®</sup> (Torrance, CA, USA). All chromatography were performed on an Agilent<sup>®</sup> 1100 HPLC system from Agilent Technologies (Santa Clara, CA, USA) equipped with a quaternary pump, degasser, variable UV wavelength detector and autosampler.

#### **Results and Discussion**

#### Screening Experiments

Based on the peptide molecular weight and hydrophilicity, the following sorbents were tested for selectivity: Luna C5, Luna C8(2), Luna C18(2), Luna Phenyl-Hexyl, Gemini C18, and Synergi Polar-RP.

For screening purposes, sorbents with particle size of  $5 \mu m$  and  $4 \mu m$  were chosen. Using a column selector, we were able to evaluate 6 sorbents with a variety of mobile phases in less than 24 hours. Peptide purification is a complex process where a number of chemical additives can be added to the mobile phases in order to improve the separation of impurities from the targeted product. In **Table 1** are listed some of the most common mobile phase additives used in peptide purification as well as the recommended operational pH.

#### Table 1.

| Compound             | Formula   | р <i>К</i> <sub>а</sub> | Recommended pH |
|----------------------|---|-------------------------|----------------|
| TFA                  | CF <sub>3</sub> CO <sub>2</sub> H               | 0.3                     | 1.5-2.3        |
| MSA*                 | CH <sub>3</sub> SO <sub>3</sub> H               | -1.9                    | 1.5-2.2        |
| Formic acid          | HCO <sub>2</sub> H                              | 3.8                     | 2.8-4.8        |
| Acetic acid          | CH <sub>3</sub> CO <sub>2</sub> H               | 4.8                     | 3.8-5.8        |
| TEAP (Phosphate 1)   | TEAH <sub>2</sub> PO <sub>4</sub>               | 2.2                     | 1.5-3.2        |
| TEAP (Phosphate 2)   | (TEA) <sub>2</sub> HPO <sub>4</sub>             | 7.2                     | 6.2-8.2        |
| Potassium phosphate  | KH <sub>2</sub> PO <sub>4</sub>                 | 7.2                     | 6.2-8.2        |
| Ammonia              | NH <sub>4</sub> OH                              | 9.2                     | 8.2-9.0        |
| Ammonium acetate     | NH <sub>4</sub> CH <sub>3</sub> CO <sub>2</sub> | 9.2                     | 6.0-9.0        |
| Ammonium bicarbonate | NH <sub>4</sub> HCO <sub>3</sub>                | 9.2                     | 7.8-9.0        |
| Ammonium formate     | NH, HCO,  | 9.2                     | 7.8-9.0        |

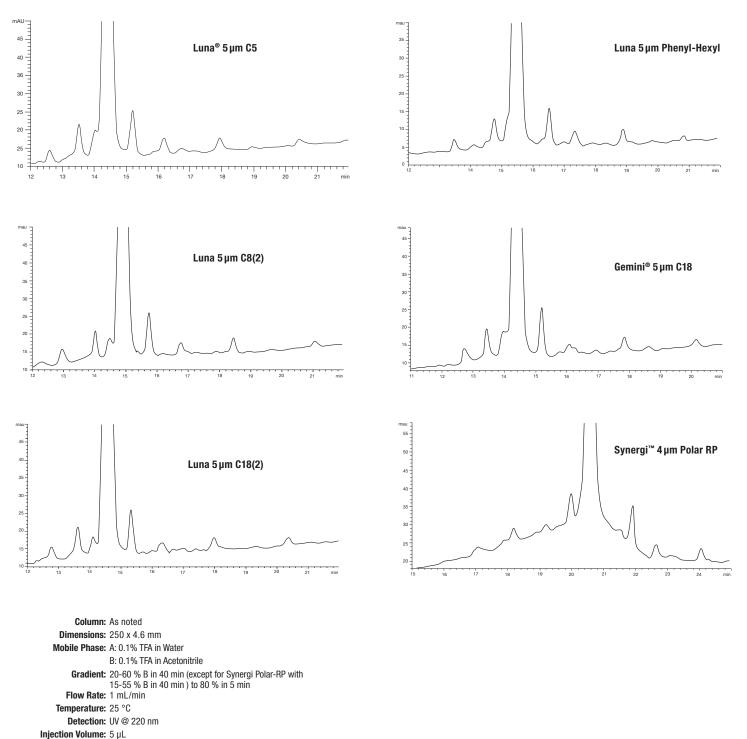
Mobile Phase Additive and pH for Peptide Purification

\*MSA = methanesulfonic acid

The mobile phase additives tested for in this purification development study were TFA, TEAP, potassium phosphate, and ammonium acetate respectively presented in **Figures 3, 4, 5**, and **6**. Each chromatogram represented is an enlargement of the region of interest. The results suggest that the best separation is achieved on Luna C8(2) and Luna C18(2) using ammonium acetate pH 4.7 or potassium phosphate pH 7 as mobile phase additives as depicted respectively in **Figures 5** and **6**.

Figure 3.

0.1% TFA Screening Results

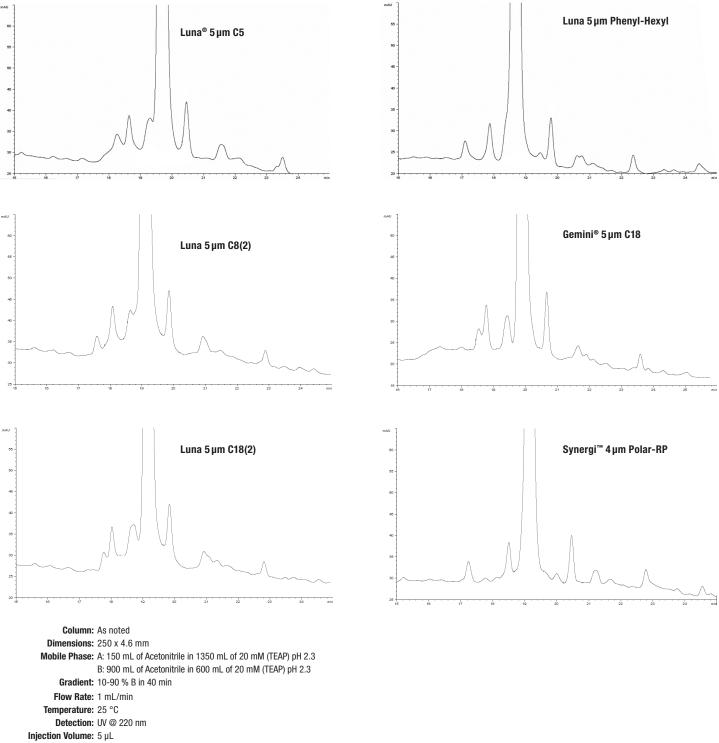


For additional technical notes, visit www.phenomenex.com

Sample Concentration: 1.5 mg/mL in water

Figure 4.

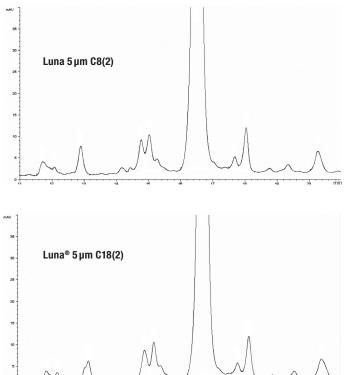
20 mM TEAP pH 2.3 Screening Results



Sample Concentration: 1.5 mg/mL in water

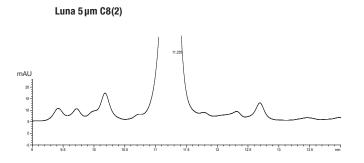
#### Figure 5.

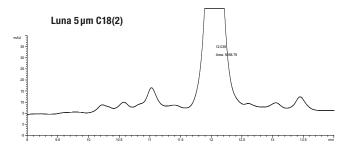
20 mM Potassium Phosphate pH 7 Results



#### Figure 6.

20 mM Ammonium Acetate pH 4.7 Results



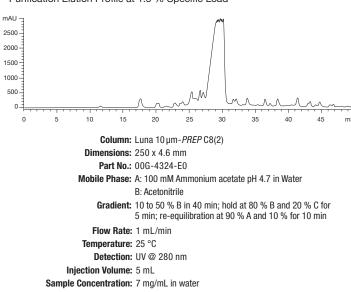


Column: As noted Dimensions: 250 x 4.6 mm Mobile Phase A: 20 mM Potassium phosphate pH 7 in Water B: 0.1 % TFA in Acetonitrile Gradient: 5-45 % B in 40 min Flow Rate: 1 mL/min Temperature: 25 °C Detection: UV @ 220 nm Injection Volume: 5 μL Sample Concentration: 1.5 mg/mL in water

#### **Overload Experiments**

The targeted purity for the final product was an overall purity greater than 98.0 % with no single impurity greater than 1.0 %. Based on the preliminary screening experiments, overload experiments were performed on Luna<sup>®</sup> C8(2) 100 Å 10  $\mu$ m-*PREP* 250 x 4.6 mm column. For purification development, it is best to use the same column length and particle size than the ones intended for scale up to a large column. The elution profile for the overload experiment using ammonium acetate at pH 4.7 is shown in **Figure 7**. The purification fractions collected were analyzed on a Luna C8(2) 5  $\mu$ m 250 x 4.6 mm column and the results are shown in **Table 2**.

#### Figure 7.



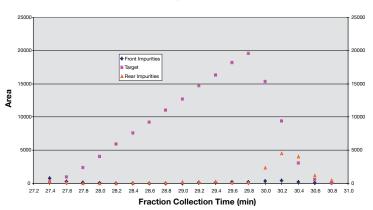
#### Purification Elution Profile at 1.5 % Specific Load

### Table 2.

| RT<br>(min) | Front Impurities<br>(Area) | Target Compound<br>(Area) | Rear Impurities<br>(Area) |
|-------------|----------------------------|---------------------------|---------------------------|
| 27.4        | 781                        | 200                       | 296                       |
| 27.6        | 247                        | 985                       | 122                       |
| 27.8        | 107                        | 2397                      | 0                         |
| 28.0        | 59                         | 4012                      | 0                         |
| 28.2        | 0                          | 5890                      | 0                         |
| 28.4        | 0                          | 7619                      | 39                        |
| 28.6        | 0                          | 9170                      | 39                        |
| 28.8        | 0                          | 11003                     | 74                        |
| 29.0        | 0                          | 12657                     | 224                       |
| 29.2        | 125                        | 14659                     | 238                       |
| 29.4        | 151                        | 16303                     | 245                       |
| 29.6        | 183                        | 18191                     | 158                       |
| 29.8        | 190                        | 19599                     | 114                       |
| 30.0        | 370                        | 15293                     | 2339                      |
| 30.2        | 451                        | 9379                      | 4548                      |

#### Analytical HPLC Conditions:

Same conditions as Figure 1 using Luna 5 µm C8(2) 250 x 4.6 mm column





### **PhenoLogix:**

### Your Analytical Support Laboratory

PhenoLogix is a full-service analytical support laboratory within Phenomenex that specializes in method development and optimization for HPLC, UHPLC, GC, GC/MS, LC/MS/MS, and SPE. Our team of highly experienced scientists provides customized solutions to help streamline your development efforts.

PhenoLogix is committed to making the experience of working together easy, effortless, and rewarding.

Get started today, and let us exceed your expectations.

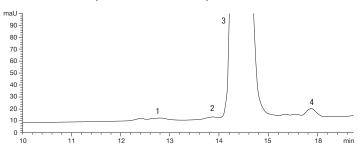
### www.phenomenex.com/phenologix



Fractions with purity > 96 % were combined and pooled to recover 80 % of the peptide loaded with an overall purity of 98.53 % with the greatest single impurity at 0.93 % as demonstrated in **Figure 8**. Similar overloading experiments were performed using potassium phosphate producing lower recovery for the same purity criteria (data not shown).

#### Figure 8.

Purification Recovery and Final Product Purity



11 Combined fractions 27.8 – 29.8 min; Recovery 80.5 % with purity  $\geq$  98.5 %

250 x 4.6

00G-4460-E0

00G-4325-E0

00G-

00G-4324-E0 00G-4324-N0

00G-4323-E0 00G-4323-N0

00G-4322-E0 00G-4322-N0

00G-4273-E0 00G-4273-N0

00G-4272-E0 00G-4272-N0

00G-4286-E0 00G-4286-N0

00G-4271-E0 00G-4271-N0

| Peak No. | Time (min) | Area    | Area % |
|----------|------------|---------|--------|
| 1        | 12.74      | 73.7    | 0.35   |
| 2        | 13.83      | 40.6    | 0.19   |
| 3        | 14.37      | 21118.7 | 98.53  |
| 4        | 15.858     | 200.5   | 0.93   |

250 x 10

00G-4460-N0

00G-4325-N0

#### **Ordering Information**

#### Scout Columns (mm)

Luna (100 Å) Phases

10 µm-*PREP* C18(2)

Phenyl-Hexyl

Phenyl-Hexyl

C8(2)

C4(2)

Silica(2)

15 µm

C18(2) C8(2)

Silica(2)

10 µm C18

#### **Bulk Media**

| Luna (100 Å)       |          |          |          |          |          |          |
|--------------------|----------|----------|----------|----------|----------|----------|
| Phases             | 100 g    | 1 kg     | 5 kg     | 10 kg    | 50 kg    | 100 kg   |
| 10 µm- <i>PREP</i> |          |          |          |          |          |          |
| C18(2)             | 04G-4324 | 04K-4324 | 04L-4324 | 04M-4324 | 04N-4324 | 04P-4324 |
| C8(2)              | 04G-4323 | 04K-4323 | 04L-4323 | 04M-4323 | 04N-4323 | 04P-4323 |
| C4(2)              | 04G-4460 | 04K-4460 | 04L-4460 | 04M-4460 | 04N-4460 | 04P-4460 |
| Phenyl-Hexyl       | 04G-4325 | 04K-4325 | 04L-4325 | 04M-4325 | 04N-4325 | 04P-4325 |
| Silica(2)          | 04G-4322 | 04K-4322 | 04L-4322 | 04M-4322 | 04N-4322 | 04P-4322 |
| 15 µm              |          |          |          |          |          |          |
| C18(2)             | 04G-4273 | 04K-4273 | 04L-4273 | 04M-4273 | 04N-4273 | 04P-4273 |
| C8(2)              | 04G-4272 | 04K-4272 | 04L-4272 | 04M-4272 | 04N-4272 | 04P-4272 |
| Phenyl-Hexyl       | 04G-4286 | 04K-4286 | 04L-4286 | 04M-4286 | 04N-4286 | 04P-4286 |
| Silica(2)          | 04G-4271 | 04K-4271 | 04L-4271 | 04M-4271 | 04N-4271 | 04P-4271 |
|                    |          |          |          |          |          |          |

| Synergi (80 Å) |             |             | Synergi (80 Å) |          |          |          |          |  |
|----------------|-------------|-------------|----------------|----------|----------|----------|----------|--|
| Phases         | 250 x 4.6   | 250 x 10    | Phases         | 100 g    | 1 kg     | 5 kg     | 10 kg    |  |
| 10 µm          |             |             | 10 µm          |          |          |          |          |  |
| Polar-RP       | 00G-4351-E0 | 00G-4351-N0 | Polar-RP       | 04G-4351 | 04K-4351 | 04L-4351 | 04M-4351 |  |
|                |             |             |                |          |          |          |          |  |
|                |             |             |                |          |          |          |          |  |
| Gemini (110 Å) |             |             | Gemini (110 Å) |          |          |          |          |  |
| Dhacae         | 250 v 4 6   | 250 v 10    | Dhacae         | 100 a    | 1 ka     | 5 ka     | 10 ka    |  |

| i0 x 4.6 | 250 x 10    | Phases | 100 g    | 1 kg     | 5 kg     | 10 kg    |
|----------|-------------|--------|----------|----------|----------|----------|
|          |             | 10 µm  |          |          |          |          |
| -4436-E0 | 00G-4436-N0 | C18    | 04G-4436 | 04K-4436 | 04L-4436 | 04M-4436 |

#### Conclusions

Crude Bivalirudin obtained by SPPS with a crude purity of 71.3 % was purified by reversed phase chromatography using Luna C8(2) 100 Å 10  $\mu$ m-*PREP* as sorbent. The best recovery and throughput was achieved by using ammonium acetate at pH 4.7 as a mobile phase which allowed us to prepare a Bivalirudin sample with purity greater than 98.0 % and a recovery of 80 % in a single stage purification. Additionally, it is important to point out that the final product was prepared as an acetate salt form which most of the time is the required salt form used as a peptide pharmaceutical ingredient.

# TN-1129 PI ICATION

#### **Ordering Information**

#### Axia<sup>™</sup> Packed Preparative HPLC Columns (mm)

| Luna (100 Å) |                                 |                |                |                |
|--------------|---------------------------------|----------------|----------------|----------------|
| Brand        | Phase                           | 250 x 21.2     | 250 x 30       | 250 x 50       |
| Luna 1       | 10 µm C5                        | 00G-4092-P0-AX | 00G-4092-U0-AX | 00G-4092-V0-AX |
| Luna 1       | 10 µm PREP C18(2)               | 00G-4324-P0-AX | 00G-4324-U0-AX | 00G-4324-V0-AX |
| Luna 1       | 10 μm <i>PREP</i> C8(2)         | 00G-4323-P0-AX | Inquire        | 00G-4323-V0-AX |
| Luna 1       | l 0 μm <i>PREP</i> Phenyl-Hexyl | 00G-4325-P0-AX | Inquire        | Inquire        |
| Synergi 1    | ΙΟ μm Polar-RP                  | 00G-4351-P0-AX | 00G-4351-U0-AX | 00G-4351-V0-AX |
| Gemini 1     | 10 µm C18                       | 00G-4436-P0-AX | 00G-4436-U0-AX | 00G-4436-V0-AX |

#### Australia

- t: 02-9428-6444
- f: 02-9428-6445 auinfo@phenomenex.com

#### Austria

t: 01-319-1301 f: 01-319-1300 anfrage@phenomenex.com

#### Belgium

- t: 02 503 4015 (French) t: 02 511 8666 (Dutch)
- f: +31 (0)30-2383749 beinfo@phenomenex.com

#### Canada

t: (800) 543-3681 f: (310) 328-7768 info@phenomenex.com

#### Denmark

- t: 4824 8048
- +45 4810 6265 f: nordicinfo@phenomenex.com

#### Finland

- t: 09 4789 0063
- f: +45 4810 6265 nordicinfo@phenomenex.com

#### France

t: 01 30 09 21 10 f: 01 30 09 21 11

#### franceinfo@phenomenex.com

- Germany
- t: 06021-58830-0 f: 06021-58830-11
- anfrage@phenomenex.com

#### India

- t: 040-3012 2400 f: 040-3012 2411
- indiainfo@phenomenex.com

#### Ireland

t: 01 247 5405 f: +44 1625-501796 eireinfo@phenomenex.com

#### Italv

- t: 051 6327511 f: 051 6327555
- italiainfo@phenomenex.com



#### www.phenomenex.com

Phenomenex products are available worldwide. For the distributor in your country, contact Phenomenex USA, International Department at international@phenomenex.com

#### Luxembourg

- +31 (0)30-2418700 +31 (0)30-2383749 t: f:
- nlinfo@phenomenex.com

#### Mexico

- t: 001-800-844-5226
- f: 001-310-328-7768 tecnicomx@phenomenex.com

#### The Netherlands

- t: 030-2418700 f: 030-2383749
  - nlinfo@phenomenex.com

#### New Zealand

- t: 09-4780951 09-4780952
- nzinfo@phenomenex.com

#### Norway

- t: 810 02 005 f: +45 4810 6265
- nordicinfo@phenomenex.com

#### Puerto Rico

- (800) 541-HPLC t:
- (310) 328-7768 info@phenomenex.com

#### Sweden

- t: 08 611 6950
- +45 4810 6265 nordicinfo@phenomenex.com f:
- United Kingdom
- t: 01625-501367 01625-501796
  - ukinfo@phenomenex.com

### **United States**

- (310) 212-0555 (310) 328-7768 f:
- info@phenomenex.com





f: info@phenomenex.com

# guarantee

If Phenomenex products in this technical note do not provide at least an equivalent separation as compared to other products of the same phase and dimensions, return the product with comparative data within 45 days for a FULL REFUND.

#### Terms and Conditions

Subject to Phenomenex Standard Terms and Conditions, which may be viewed at http://www.phenomenex.com/TermsAndConditions

#### Trademarks

Luna and Gemini are registered trademarks, and Synergi and Axia are trademarks of Phenomenex. Agilent is a registered trademark of Agilent Technologies, Inc.

#### Disclaime

Phenomenex is in no way affiliated with Agilent. Comparative separations may not be representative of all applications.

Gemini is patented by Phenomenex. U.S. Patent No. 7, 674, 383 Axia is patented by Phenomenex. U.S. Patent No. 7, 563, 367

© 2012 Phenomenex, Inc. All rights reserved.



(p)phenomene>