

APPLICATIONS

Change Selectivity, Not the Stationary Phase, for Synthetic Peptide Multi-Step Purifications



J Preston PhD Dr. J Preston is currently a Senior Scientist and Group Leader within the PhenoLogix group at Phenomenex and is the scientific leader for HPLC, UHPLC,

SFC, and Prep projects.

J Preston, Guido Krautz, Srinivasa Gandholi, and Marc Jacob Phenomenex, Inc., 411 Madrid Ave., Torrance, CA 90501, USA

In this technical note, we present peptide purifications that use multi-step chromatographic processes accomplished with a single stationary phase for increased efficiency with time and cost savings.

Introduction

Natural peptides are short polymers made by linking amino acids and there is a growing interest in using peptides as therapeutic agents. The techniques necessary for large scale manufacturing of these peptides are well developed and require purification to obtain the desired target component(s). Crude synthetic peptide mixtures contain many closely related components and it is difficult, if not impossible, for one purification process to separate the desired component from the mix of the other components. Often these purifications are multiple-step, but chromatography is always used for at least one or more of these steps. Peptides are also well suitable for UV detection, which is convenient for chromatographic purifications.

Selectivity is the ability of a chromatographic method to separate a mixture into its different components. When multiple chromatographic steps are employed, the conventional idea is to use two or more complementary forms of chromatography such as ion-exchange, gel permeation, affinity, or reversed phase separations to take advantage of their different selectivities. Changing the stationary phase is an effective way to obtain different selectivities, but this can be both expensive and time consuming in a large scale purification process. Fortunately the very nature of peptides allows for changes in selectivity based on changes in pH or the choice of organic solvent used in the separation. These changes are relatively inexpensive and easily implemented utilizing a single column approach.

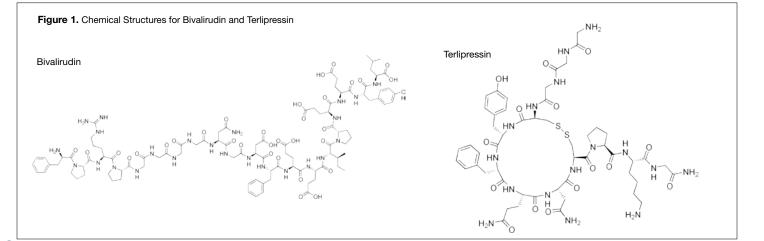
Amino acids are categorized by their side chains as non-polar, hydrophobic, polar uncharged, positively charged or negatively charged (See **Table 1**). By knowing the amino acid sequence of a peptide, its ionization and polarity properties are predictable. There are a few key properties that are significant for chromatographic applications with ionization being the most significant property. Some amino acids have both acidic and basic ionizable side chains so the pH of the eluent will determine if these side chains are charged or neutral. If the stationary phase is silica-based, the pH will also determine if the silica is neutral or negatively charged. How the peptides interact with the stationary phase can change based on the type(s) of organic solvents used in the eluent. This is related to the polarity of the peptide and is mainly due to the non-ionizable side chains.

In this technical note, we present peptide purifications that use multi-step chromatographic processes accomplished with a single stationary phase for increased efficiency with time and cost savings. The peptides used for this work are Bivalirudin and Terlipressin as depicted in **Figure 1**.

Table 1. Natural Amino Acids Classification

Proline Threonine Aspartic acid Tryptophan Tyrosine Glutamic acid	Non-polar hydrophobic residues	Polar uncharged residues	Positively charged residues (basic)		
Valina	Isoleucine Leucine Methionine Phenylalanine Proline	Cysteine Glutamine Glycine Serine Threonine	Histidine Lysine <u>Negatively charged residues (acidic)</u>		

lor budronhobic residues. I poler uncharged residues. I Desitively charged re-

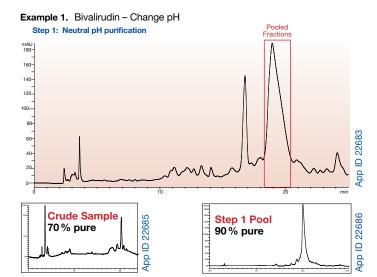






Results and Discussion

Example 1 using crude Bivalirudin demonstrates how effective a multi-step purification can be performed when the pH is changed from one step to another, even when the eluent uses the same organic component. Bivalirudin has an isoelectric point of 3.41 and has a significant percentage of amino acids with acidic side chains (See **Table 2**). When the eluent has neutral pH, both the acidic side chains and the silica are charged. Under these conditions, the stationary phase interactions are significantly influenced by these charged species. When the eluent has low pH, both the acidic side chains and the silica are uncharged. The hydrophobic and polar uncharged side chains of Bivalirudin have significant interactions with the stationary phase.



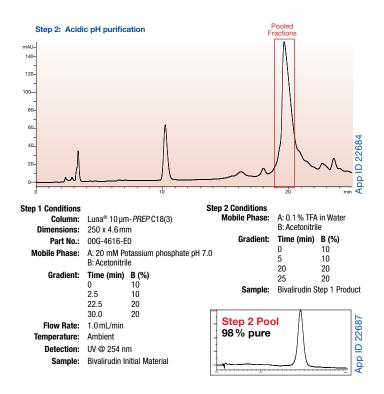


Table 2. Amino Acids Distribution in Bivalirudin and Terlipressin

	lsoelectric point	Acidic side chains	Basic side chains	Non-polar side chains	Polar uncharged side chains
Example 1 Bivalirudin	3.41	5	1	7	7
Example 2 Terlipressin	9.75	0	1	4	7

Analytical Methods

HPLC System: Agilent[®] 1100 Analytical OC Conditions:

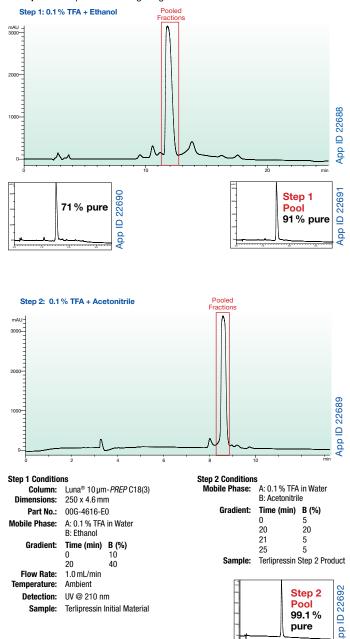
Example 1: Bivalirudin – Cha

Example 1: Bivalirudin – Change pH					
Column:	Kinetex® 2.6 µm XB-C18 (App ID: 22685)				
Dimensions:	50 x 4.6 mm				
Part No.:	00B-4496-E0	10. L			
Mobile Phase:	A: 0.1 % TFA in B: Acetonitrile	water			
Gradient:	Time(min)	В (%)			
	0.0	10			
	2.75	10			
	22.5	20			
	25	20			
Flow Rate:	1.0 mL/min				
Temperature:	Ambient				
Detection:	UV @ 220 nm				
Sample:	Bivalirudin				
		conditions same as above, except as noted:			
Gradient:	Time(min)	B (%)			
	0.0	10			
	0.25 1.0	10 30			
	1.75	30			
	2.0	40			
Flow Rate:	2.0 mL/min				
Example 2: Terlipressin – Chang	e Organic				
Column:		18 (App ID: 22690) (App ID: 22691) (App ID: 22692)			
Dimensions:	50 x 4.6 mm				
Part No.:	00B-4601-E0				
Mobile Phase:	A: 0.1 % TFA in				
Gradient:	B: Acetonitrile Time(min)	B (%)			
	0	10			
	3	40			
	3.1	10			
	5	10			
Flow Rate:	2.0 mL/min				
Temperature:	Ambient				
Detection:	UV @ 210 nm				
Sample:	Terlipressin				

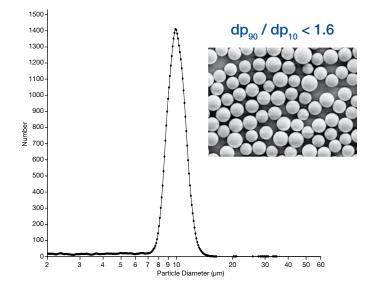


Example 2 using crude Terlipressin demonstrates how effective a multi-step purification can be when the type of organic solvent used in the eluent is changed from one step to another, even when the pH remained constant. Terlipressin has an isoelectric point of 9.75 and is mostly comprised of non-polar and polar uncharged side chains (See **Table 2**). When the eluent has low pH, the peptide interacts well with the uncharged silica and stationary phase. The chromatographic behavior of the peptide differs when the strong solvent in the eluent is capable of hydrogen bonding like Ethanol and not with Acetonitrile. This is most likely due to the significant amount of uncharged polar side chains.

Example 2: Terlipressin – Change Organic



Graph 1. Luna(3) Particle Size Distribution Curve



Conclusion

The column used for large scale purifications can be a significant part of the total cost of the purification process. This cost is not solely based on the stationary phase inside the column but also needs to include the cost of the hardware and the time needed to pack and unpack these columns. As shown, a considerable amount of time and expense can be saved by using the same column for each step in a multi-step purification process while only modifying the mobile phase. The two examples presented in this technical note utilize the Luna 10µm-PREP C18(3) stationary phase. The Luna(3) media has a narrower particle size distribution (See Graph 1) providing superior performance with lower backpressure over the previous Luna and Luna(2) media. This new Luna(3) media offers a more uniform, stable, and reproducible chromatography bed that results in longer lifetime with increased productivity. These examples demonstrate the versatility achievable with a single stationary phase and column in a multi-step purification process for better throughput and overall total economy.

PI ICATIONS



Ordering Information

Luna 10 µm- <i>PREP</i>	Scout Columns		HPLC Bulk Media			
Phases	250 x 4.6 mm	250 x 10 mm	1 kg	5 kg	10 kg	
C18(3)	00G-4616-E0	00G-4616-N0	04K-4616	04L-4616	04M-4616	
C8(3)	00G-4623-E0	00G-4623-N0	04K-4623	04L-4623	04M-4623	

Contact your Phenomenex technical consultant or local distributor for additional bulk packings and quantities not listed.

Luxembourg t: +31 (0)30-2418700

f: +31 (0)30-2383749 nlinfo@phenomenex.com

t: 001-800-844-5226

f: 001-310-328-7768

The Netherlands t: +31 (0)30-2418700

f: +31 (0)30-2383749

New Zealand t: +64 (0)9-4780951

f: +64 (0)9-4780952

nlinfo@phenomenex.com

nzinfo@phenomenex.com

tecnicomx@phenomenex.com

Mexico

Australia

- t: +61 (0)2-9428-6444 f: +61 (0)2-9428-6445
- auinfo@phenomenex.com

Austria

- t: +43 (0)1-319-1301 f: +43 (0)1-319-1300
- anfrage@phenomenex.com

- **Belgium** t: +32 (0)2 503 4015 (French) t: +32 (0)2 511 8666 (Dutch)
- f: +31 (0)30-2383749

beinfo@phenomenex.com

China t: +86 (0)20 2282-6668

Denmark t: +45 4824 8048 f: +45 4810 6265

Finland

France

Germany

India

Ireland t: +353 (0)1 247 5405

Italv t: +39 051 6327511

- Canada t: +1 (800) 543-3681
- f: +1 (310) 328-7768 info@phenomenex.com

f: +86 (0)20 2809-8130

t: +358 (0)9 4789 0063

t: +33 (0)1 30 09 21 10

f: +33 (0)1 30 09 21 11

t: +49 (0)6021-58830-0

f: +49 (0)6021-58830-11

t: +91 (0)40-3012 2400 f: +91 (0)40-3012 2411

f: +44 1625-501796

f: +39 051 6327555

f: +45 4810 6265

chinainfo@phenomenex.com

nordicinfo@phenomenex.com

nordicinfo@phenomenex.com

franceinfo@phenomenex.com

anfrage@phenomenex.com

indiainfo@phenomenex.com

eireinfo@phenomenex.com

italiainfo@phenomenex.com

www.phenomenex.com

Phenomenex products are available worldwide. For the distributor in your country, contact Phenomenex USA, International Department at international@phenomenex.com

- Norway t: +47 810 02 005 f: +45 4810 6265
 - nordicinfo@phenomenex.com

- **Puerto Rico** t: +1 (800) 541-HPLC f: +1 (310) 328-7768
- info@phenomenex.com

Spain t +34 91-413-8613

f: +34 91-413-2290 espinfo@phenomenex.com

Sweden

- t: +46 (0)8 611 6950
- f: +45 4810 6265 nordicinfo@phenomenex.com

United Kingdom

- t: +44 (0)1625-501367 f: +44 (0)1625-501796
- ukinfo@phenomenex.com

USA

- t: +1 (310) 212-0555 f: +1 (310) 328-7768
- info@phenomenex.com
- All other countries Corporate Office USA t: +1 (310) 212-0555
- f: +1 (310) 328-7768
- info@phenomenex.com

If Phenomenex products in this technical note do not provide at least equivalent separations as compared to other products of the same phase and dimensions, return the product with comparative data within 45 days for a FULL REFUND.

Terms and Conditions

Subject to Phenomenex Standard Terms and Conditions which may be viewed at www.phenomenex.com/TermsAndConditions.

Trademarks

Luna and Kinetex are registered trademarks of Phenomenex. Agilent is a registered trademark of Agilent Technologies, Inc.

© 2015 Phenomenex, Inc. All rights reserved.

guarantee